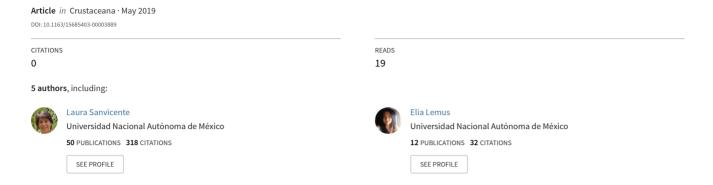
# Distribution of Hippoidea (Decapoda, Anomura) larvae off Veracruz, southern Gulf of Mexico: Inferences about their migration route



DISTRIBUTION OF HIPPOIDEA (DECAPODA, ANOMURA) LARVAE OFF

VERACRUZ, SOUTHERN GULF OF MEXICO: INFERENCES ABOUT

THEIR MIGRATION ROUTE

BY

LAURA SANVICENTE-AÑORVE<sup>1,5</sup>), SANTIAGO ARÉSTEGUI-PAZ RUBIO<sup>2</sup>),

ELIA LEMUS-SANTANA<sup>2</sup>), EUGENIA ALLENDE-ARANDÍA<sup>3</sup>) and

JORGE ZAVALA-HIDALGO<sup>4</sup>)

1) Universidad Nacional Autónoma de México, Instituto de Ciencias del Mar y Limnología,

Circuito Exterior S/N, Ciudad Universitaria, Mexico City, Mexico

<sup>2</sup>) Universidad Nacional Autónoma de México, Facultad de Ciencias, Circuito Exterior S/N,

Ciudad Universitaria, Mexico City, Mexico

3) Universidad Nacional Autónoma de México, Unidad Académica de Yucatán, Instituto de

Ingeniería, Puerto de Abrigo S/N, Sisal, Yucatán, Mexico

<sup>4</sup>) Universidad Nacional Autónoma de México, Centro de Ciencias de la Atmósfera, Circuito Exterior S/N, Ciudad Universitaria, Mexico City, Mexico

ABSTRACT

of Mexico, and the migration routes of these larvae in the western Atlantic, were analysed.

Samples were collected with a Bongo net and larval dispersal was analysed applying the HYCOM

hydrodynamical model; particles (virtual larvae) originating from 35 sites were tracked for 77 days.

Larvae of Albunea paretii Guérin-Méneville, 1853 were the most abundant, and dispersal simulations

indicated that older larvae occurring off Veracruz might originate from Texas. However, a substantial

proportion of self-recruitment (7.8%) can occur, mainly due to the seasonal changes in direction of currents over the shelf as well as the high variability in weather conditions. Results also suggest that

several generations of A. paretii are needed for the species to reach Veracruz from South America.

A hypothetical model regarding the migration routes of A. paretii larvae in the western Atlantic is

RESUMEN

de Veracruz, sur del Golfo de México, y las rutas de migración de estas larvas en el Atlántico

occidental. Las muestras se recolectaron con una red Bongo y se analizó la dispersión de larvas

aplicando el modelo hidrodinámico HYCOM; las partículas (larvas virtuales) se originaron en

35 sitios y se rastrearon durante 77 días. Las larvas de Albunea paretii Guérin-Méneville, 1853

Se analizaron la distribución y la abundancia de los estadios zoea de hippoideos en la costa

The distribution and abundance of hippoid zoeal stages offshore Veracruz, southern Gulf



BRILL

RUSTACEANA

Crustaceana 0 (0) 1-13

proposed.

<sup>5</sup>) Corresponding author; e-mail: lesa@unam.mx

p. 2/13

#### LAURA SANVICENTE-AÑORVE ET AL.

fueron las más abundantes y las simulaciones de dispersión indicaron que las larvas de mayor edad registradas en Veracruz podrían originarse en Texas. Sin embargo, una proporción considerable de auto-reclutamiento (7.8%) puede suceder debido principalmente a los cambios estacionales en la dirección de las corrientes sobre la plataforma y a la alta variabilidad en las condiciones climáticas. Los resultados también sugieren que se necesitan varias generaciones de *A. paretii* para que la especie llegue a Veracruz desde Sudamérica. Se propone un modelo hipotético de las rutas de migración de larvas de *A. paretii* en el Atlántico occidental.

#### INTRODUCTION

Hippoidea is a superfamily of decapod crustaceans comprised of three families: Albuneidae, Hippidae and Blepharipodidae (Boyko & McLaughlin, 2010). Adults are adapted to inhabit sandy beaches and, unlike most other decapods, they have lost the ability to effectively walk. Instead, hippoids are able to dig backwards into the sand, tail first, until only the antennae and eyes protrude from the surface (Paul, 1981; Faulkes & Paul, 1997); due to this behaviour, they are called sand crabs or mole crabs. Depending on their ecological requirements, sand crab species live in different beach environments and display different swimming abilities. Some species are subtidal scavengers whose swimming skills are weak; other species are intertidal filter feeders who, in order to remove food particles from the water, frequently emerge from the sand and swim up and down the beach (Paul, 1981).

The life cycle of sand crabs includes several planktonic larval stages, followed by the metamorphosis of the last zoea larva into a megalopa stage, and the settlement of the latter on a beach (Subramoniam & Gunamalai, 2003). The number of zoeal stages is different among species, and ranges most frequently between three to six stages (Israel et al., 2006; Boyko & McLaughlin, 2010). The pelagic larval duration (PLD) among species is also variable. While some species spend only two weeks in the plankton (Stuck & Truesdale, 1986), some others persist for two or three months (Knight, 1970; Sastre, 1990). The duration of the pelagic larval stage affects the overall dispersal potential, the geographical distribution, the connectivity among distant populations, as well as the ecological, genetic and evolutionary processes of species (Lester et al., 2007; Dawson et al., 2011; Sanvicente-Añorve et al., 2018). Thus, there is a growing need to understand the dispersal pathways, travel time and dispersal distance of larvae in order to better understand marine population dynamics.

The coastline of the southern Gulf of Mexico is predominantly composed of sand beaches with scattered rocky habitats (Moreno-Casasola, 2004). In spite of the ecological importance of sand crabs, studies on hippoids have mostly addressed the adult stage (Dexter, 1976; Efford, 1976; Felder et al., 2009; Rocha-Ramírez et al., 2016), while the knowledge on larvae still remains limited (Mou-Sue, 1985). In this study, we made a first attempt to analyse the distribution and abundance

p. 3/13

# MIGRATION ROUTES OF HIPPOID LARVAE IN WESTERN ATLANTIC

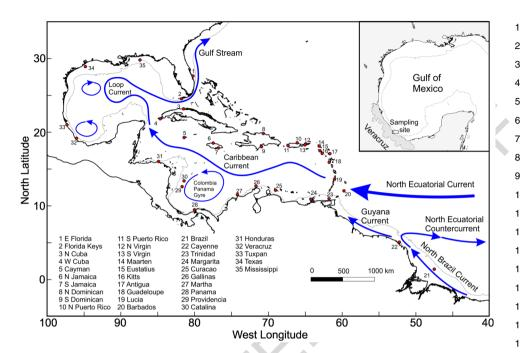


Fig. 1. Zooplankton collection site in the Gulf of Mexico and location of adult populations of Albunea paretii Guérin-Méneville, 1853 in the western Atlantic.

of hippoid zoeal stages, offshore of the Mexican state of Veracruz, southern Gulf of Mexico. An additional effort was made to infer the migration routes of larvae throughout the western Atlantic, by means of a hydrodynamic model, and to analyse if the next generation could be recruited to the parental population.

## MATERIAL AND METHODS

Collection site and sampling method.— The zooplankton collection site was located in the southern Gulf of Mexico, at 18.8-19.8°N and 95.0-96.3°W, bordered to the west by the shoreline of the state of Veracruz (Mexico) (fig. 1). Zooplankton samples were collected from 29 November to 2 December 2007, over a grid of 21 oceanographic stations covering neritic and oceanic waters, using a Bongo net equipped with 333 and 505  $\mu$ m mesh size netting and a flowmeter at the mouth of each net. Sampling depth varied from 20 to 200 m, depending on the bathymetry. In the laboratory, all hippoid larvae were removed from the samples and identified using specialized literature (Kurata, 1970; Bullard, 2003; Harvey et al., 2014).

Currents in the study area.— At tropical latitudes, the surface circulation in the western Atlantic is bound by the equatorial edges of the North and South Atlantic gyres and the westward North and South Equatorial currents, which

p. 4/13

crus3889.tex 2019/03/04 8:22

feed the northward western boundary currents: the North Brazil Current and the Gulf Stream (Lumpkin & Garzoli, 2005). After crossing the Equator, the North Brazil Current flows along the coast until it retroflects at approximately 7°N 48°W into the North Equatorial Countercurrent, lasting approximately from June to January (Johns et al., 1998; Lumpkin & Garzoli, 2005). At this point, rings are shed that propagate northwestwards feeding the Guyana Current (Lumpkin & Garzoli, 2005). Both the Guyana and North Equatorial currents feed the Caribbean Current, a warm ocean current transporting a large volume of water into the Gulf of Mexico through the Caribbean basin. The Caribbean Current's mean direction is westwards, but it forms large meanders from the Lesser Antilles to the Nicaraguan Rise. The Panamá-Colombia cyclonic gyre characterizes the Caribbean Basin (Alvera-Azcárate et al., 2009). As the Caribbean Current passes through the Yucatan Channel, water flows into the Gulf of Mexico forming the Loop Current, a clockwise current that shows a variable penetration into the northern Gulf that sheds large anticyclonic eddies, which travel westwards and dissipate near the western continental shelf (Ohlmann & Niiler, 2005; Alvera-Azcárate et al., 2009). In the southern Gulf, water circulation in the open sea is predominantly cyclonic (Vázquez-de la Cerda et al., 2005; Pérez-Brunius et al., 2013), whereas over the shelves, circulation is strongly seasonal, mainly driven by the wind (Zavala-Hidalgo et al., 2003; Allende-Arandía et al., 2015).

The hydrodynamic model.— The ocean circulation in the western Atlantic was simulated with the Hybrid Coordinate Ocean Model (Atlantic HYCOM). This system has a resolution of 1/12 degree (about 7 km at mid-latitudes) and combines three types of coordinates by dynamically choosing the optimal distribution of ocean parameters: isopycnal (density) coordinates, best in deep stratified ocean; zlevels (constant fixed depths) for the mixed layer; and sigma (terrain following levels) for shallow coastal waters. The reanalysis facility GLBu0.08/expt 19.1 was used in this study. The data-assimilative system uses surface wind stress, air temperature, specific humidity, and short- and longwave radiation (Chassignet et al., 2007). To simulate the dispersal pathways of particles (virtual larvae), a Lagrangian particle-tracking module was coupled to the Atlantic HYCOM circulation model, following the procedure described in Sanvicente-Añorve et al. (2018).

The simulation of larval dispersal routes consisted of the launch of 1000 particles per day (from 1 July to 30 September 2007) from 35 starting sites, i.e., the localities that the adults inhabit (Boyko, 2002; Felder et al., 2009; GBIF database) (fig. 1). This means that a total of 92 000 particles were released per site. The choice of the length of the period for tracking particles depended on the field results. In this study, the most abundant species was Albunea paretii Guérin-Méneville, 1853, whose PLD is unknown. Thus, we used the data for the closest

p. 5/13

Albunea paretii Guérin-Méneville, 1853

Zoeal stages

IV

V

Ш

TABLE I

Absolute numbers of hippoid larvae collected off Veracruz, southern Gulf of Mexico, during

November-December 2007

Ι

II

Total

related species for which the PLD is known, Lepidopa myops Stimpson, 1860

(C. B. Boyko, pers. comm.), which is 77 days (Knight, 1970). Larvae successfully

arrived at any site if they were located within a circular area of 20 km radius

centred on the site and within a timeframe of 17 days (from the 61st to 77th day of

the larval stage). A connectivity matrix, including 35 × 35 sites, was constructed

with values of successfully arrived particles, expressed as a percentage (Xue et

al., 2008). In this type of matrix, the rows correspond to the starting sites, and the

columns to the arrival sites. The diagonal cells correspond to the local retention or

self-recruitment of individuals. A site can be recognized as a "source" if emigrants

(particles emitted) exceed immigrants (particles received), and as a "sink" in the

RESULTS

collected with the Bongo paired nets; the mean hippoid density was 2.81 ind

100 m<sup>-3</sup>. The albuneid Albunea paretii accounted for the majority of larvae (171

ranging from 0.14 to 16.84 ind 100 m<sup>-3</sup>. Generally, major density values were lo-

cated near the shore, especially between the Veracruz reef complex and the nearby

Alvarado lagoon (fig. 2). Six zoeal stages were recognized, with a decreasing or-

der of abundance from zoea I to zoea V, and increasing again in zoea VI (table I).

Larvae of *Emerita* sp. were found at only nine oceanographic stations (fig. 2) with

densities ranging from 0.24 to 4.11 ind 100 m<sup>-3</sup>. Six zoeal stages were recognized,

Veracruz after a 77-day journey come mainly from Veracruz itself or from Texas.

Subsequently, larvae may arrive in Texas from Mississippi, a location that in turn

receives larvae mainly from west Cuba, Catalina, and Honduras (figs. 3-4).

The connectivity matrix indicated that the A. paretii larvae that arrive in

of which zoea VI was the most abundant (table I).

individuals), followed by the hippid *Emerita* sp. (41 individuals) (table I).

In total, 214 hippoid larvae were sorted from the 42 zooplankton samples

Larvae of A. paretii had a wide distribution in the study region, with densities

Species

Emerita sp.

Not determined

opposite case.

VI

#### LAURA SANVICENTE-AÑORVE ET AL.

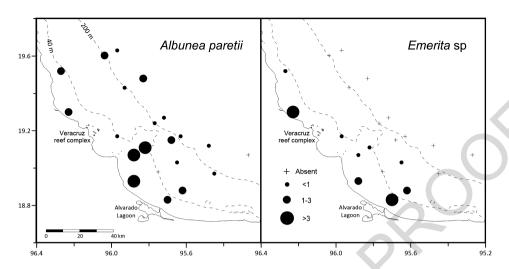


Fig. 2. Distribution and abundance (ind 100 m<sup>-3</sup>) of larvae of Albunea paretii Guérin-Méneville, 1853 and *Emerita* sp. off Veracruz, southern Gulf of Mexico.

Simulations also indicated that the Lesser Antilles (from Saint Maarten to Barbados) emit larvae that travel to the Dominican Republic, Puerto Rico and the Virgin Islands. Localities along the coast of northern South America and Central America (from Margarita Island to Honduras) have a similar relation with local populations of Cuba and Florida; in contrast, the Brazilian population remains isolated (figs. 3, 5).

Considering a reference value above 5% between immigrants and emigrants at each site, some islands of the Lesser Antilles (Kitts, Antigua, Guadeloupe, Lucia, and Barbados) as well as Margarita, Gallinas, and Texas, were important sites of larval emission (sources). On the other hand, some local populations in the Greater (north Cuba, south Jamaica, south Dominican Republic and south Puerto Rico) and the Lesser (north and south Virgin Islands) Antilles, as well as the localities of Martha, Catalina, Tuxpan, Mississippi and east Florida were recognized as sites of high recruitment (sinks). Major self-recruitment values occurred in Panama, Veracruz, Texas and Mississippi (fig. 3).

## DISCUSSION

The mean density of hippoid larvae collected in the southern Gulf of Mexico was low (2.81 ind 100 m<sup>-3</sup>). The low abundance values can be due to the relatively low fecundity of hippoid species. Fecundity studies provide key elements to understanding the population dynamics and evolution of a species (García-Montes et al., 1987; Cobo & Okamori, 2008). Nonetheless, little is known about the

p. 7/13



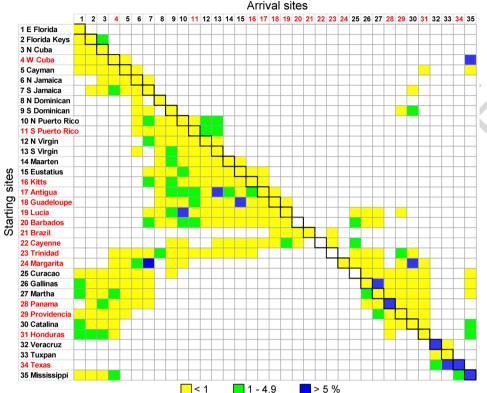


Fig. 3. Connectivity matrix of Albunea paretii Guérin-Méneville, 1853 among 35 localities in the western Atlantic. Red, source populations; black, sink populations.

reproductive biology and life histories of most hippoid species (Dugan et al., 1991; Edritanti et al., 2016). In accordance with Cobo & Okamori (2008), the fecundity of crustaceans can vary from less than 5000 to more than 40 000 eggs per female. Several field studies (Dugan et al., 1991; Contreras et al., 2000; Edritanti et al., 2016; Faulkes, 2017) revealed that the fecundity of hippoid species is close to the lowest limit of the range.

Albunea paretii was the most abundant hippoid species in plankton samples collected off Veracruz (fig. 2; table I). This species is distributed in the western Atlantic, from Bermuda and Florida, throughout the Gulf of Mexico, the Caribbean and Central America, up to northern Brazil (Boyko, 2002; Felder et al., 2009). There is no information about the reproductive cycle of the species in the southern Gulf of Mexico, but records of zoea I in the study area may indicate that A. paretii is able to reproduce in autumn. At the same time, the presence of older zoeal stages off Veracruz suggests that individuals are close to being recruited and becoming part of the adult population. In some hippoid species, a delay in metamorphosis of

Fig. 4. Hypothetical migration route of *Albunea paretii* Guérin-Méneville, 1853 larvae, from South America to Veracruz (Mexico), as deduced from Lagrangian simulations.

the megalopa stage to the first juvenile stage, while searching for suitable habitat conditions, may occur (Boyko & McLaughlin, 2010).

Simulations of dispersal pathways of particles (larvae) released in summer 2007 indicated that older *A. paretii* larvae recorded off Veracruz might originate from Tuxpan or from Texas, although a considerable proportion (7.8%) of self-recruitment may occur (fig. 3); simulations also suggest that larvae arriving in Texas come from Mississippi. Based on the model results, a hypothetical migration route of larvae, from South and Central America to Veracruz, can be inferred (fig. 4). For example, larvae starting in Margarita may arrive in south Jamaica, continue to west Cuba, Mississippi, Texas and, finally, Veracruz. This long route suggests that a single generation in the *A. paretii* population is not enough to reach the coasts of Veracruz state from South America.

The *A. paretii* population of Veracruz showed a high self-recruitment value (fig. 3). The seasonal changes in the currents' direction over the shelf and the high frequency of the variability in weather conditions could be the main cause of self-recruitment in this local population (Sanvicente-Añorve et al., 2014). Larvae can be trapped in the coastal currents for several weeks, moving back and forth, and be recruited to the adult population when they are physiologically and morphologically ready.

p. 9/13

## MIGRATION ROUTES OF HIPPOID LARVAE IN WESTERN ATLANTIC

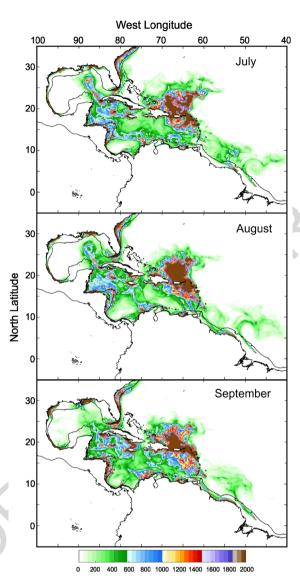


Fig. 5. Simulation of larval dispersal of *Albunea paretii* Guérin-Méneville, 1853 in the western Atlantic considering three hatching months. Colours indicate a relative scale regarding the number of particles per unit area.

Patterns of larval dispersal (fig. 5) indicated that connectivity among distant populations is fundamental for the survival of some local populations. Puckett & Eggleston (2016) highlighted the role of connectivity in the persistence-through-time of sink populations. This could be the case for north Cuba, south Jamaica, south Dominican Republic, south Puerto Rico, Martha, Catalina, Tuxpan, Mississippi and east Florida, sites recognized as sinks. Of particular interest for the

## LAURA SANVICENTE-AÑORVE ET AL.

Veracruz population is the maintenance of south Jamaica. This site receives a large quantity of larvae from the Lesser Antilles, and after a generation, is able to emit larvae into west Cuba, that then follow the migration route here proposed after several generations (fig. 4).

Larvae of *Emerita* sp. were the second most abundant hippoid species in the study area (fig. 2; table I). The Gulf of Mexico is the only site where distribution of two *Emerita* species overlap: *Emerita talpoida* (Say, 1817) and *Emerita benedicti* Schmitt, 1935 (cf. Efford, 1976). Field studies registered the presence of adults of either *E. talpoida* or *E. benedicti* on the beaches of the southern Gulf, without them being found sharing the same habitat (Dexter, 1976; Pacheco-Ríos, 2010; Rocha-Ramírez et al., 2016). Perhaps the grain size of the beaches is determinant on their micro-distribution. We can not assign a species to the *Emerita* larvae here encountered, but the presence of the zoea VI stage suggests that the recruitment to the adult population could take place soon.

In summary, the results of this study indicate that the persistence of the *A. paretii* population of Veracruz is mainly due to the high self-recruitment values, as well as to the influx of immigrants coming from Central and South America during several generations. The seasonal changes in the currents' directions over the shelf and local meteorological phenomena could play a fundamental role in the high self-recruitment of such a population. Almost all the local populations of *A. paretii* in the western Atlantic exhibit a high degree of connectedness, except for that in Brazil, which remains isolated.

# **ACKNOWLEDGEMENTS**

Special thanks go to Dr. Christopher B. Boyko (American Museum of Natural History, New York) for his advice, and to one anonymous reviewer for his comments. Assistance provided by Faustino Zavala-García and Ivette Ruiz-Boijseauneau was greatly appreciated. Financial support came from the Universidad Nacional Autónoma de México (ICML-CCA) and the National Council of Science and Technology of Mexico — Mexican Ministry of Energy-Hydrocarbon Trust, project 201441. This is a contribution of the Gulf of Mexico Research Consortium (CIGoM).

#### REFERENCES

ALLENDE-ARANDÍA, M. E., J. ZAVALA-HIDALGO, R. ROMERO-CENTENO, A. MATEOS-JASSO, J. M. VARGAS-HERNÁNDEZ & L. ZAMUDIO, 2015. Analysis of ocean current observations in the northern Veracruz Coral Reef System, Mexico: 2007-12. Journ. Coast. Res., 32: 46-55.

7

31

32

33

34

35

36

1

2

3

4

5

6

7

8

9

10

11

12

13

14

15

16

17

18

19

20

21

22

23

24

25

26

27

28

29

30

31

32

33

34

35

36

37

38

39

40

- 1 ALVERA-AZCÁRATE, A., A. BARTH & R. H. WEISBERG, 2009. The surface circulation of the Caribbean Sea and the Gulf of Mexico as inferred from satellite altimetry. Journ. Phys. 2 Oceanogr., 39: 640-657. 3
- BOYKO, C. B., 2002. A worldwide revision of the recent and fossil sand crabs of the Albuneidae 4 Stimpson and Blepharipodidae, new family (Crustacea: Decapoda: Anomura: Hippoidea). Bull. 5 Amer. Mus. Nat. Hist., 272: 1-396.
  - BOYKO, C. B. & P. A. McLaughlin, 2010. Annotated checklist of anomuran decapod crustaceans of the world (exclusive of the Kiwaoidea and families Chirostylidae and Galatheidae of the Galatheoidea). Raff. Bull. Zool., (Suppl.) 23: 139-151.
- 8 BULLARD, S. G., 2003. Larvae of anomuran and brachyuran crabs of North Carolina. A guide to the described larval stages of anomuran (families Porcellanidae, Albuneidae and Hippidae) 9 and brachyuran crabs of North Carolina. U.S.A. Crustaceana Monographs, 1: 1-137. (Brill, 10 Leiden). 11
- CHASSIGNET, E. P., H. E. HURLBURT, O. M. SMEDSTAD, G. R. HALLIWELL, P. J. HOGAN, A. J. 12 WALLCRAFT, ET AL., 2007. The HYCOM (Hybrid Coordinate Ocean Model) data assimilative system. Journ. Mar. Syst., 65: 60-83. 13
- COBO, V. J. & C. M. OKAMORI, 2008. Fecundity of the spider crab Mithraculus forceps (Decapoda, 14 Mithracidae) from the northeastern coast of the state of São Paulo, Brazil. Iheringia, (Zool.), 15 Porto Alegre, 98: 84-87.
- 16 CONTRERAS, H., E. JARAMILLO & P. QUIJON, 2000. Natural history of *Emerita analoga* (Stimpson) (Anomura, Hippidae) in a sandy beach of northern Chile. Rev. Chil. Hist. Nat., 73: 705-715. 17
- DAWSON, M. N., P. H. BARBER, L. I. GONZÁLEZ-GUZMÁN, R. J. TOONEN, J. E. DUGAN & R. K. 18 GROSBERG, 2011. Phylogeography of *Emerita analoga* (Crustacea, Decapoda, Hippidae), an 19 eastern Pacific Ocean sand crab with long-lived pelagic larvae. Journ. Biogeogr., 38: 1600-20 1612.
- DEXTER, D. M., 1976. The sandy-beach fauna of Mexico. Southwest. Nat., 20: 479-485. 21
- DUGAN, J. E., A. M. WENNER & D. M. HUBBARD, 1991. Geographic variation in the reproductive 22 biology of the sand crab Emerita analoga (Stimpson) on the California coast. Journ. Exp. Mar. 23 Biol. Ecol., 150: 63-81.
- EDRITANTI, Q., A. FARAJALLAH & Y. WARDIATNO, 2016. Reproductive biology of ovigerous 24 female Emerita emeritus (Crustacea, Decapoda) in Bengkulu coastal waters, Indonesia: egg 25 production and reproductive output. Croat. Journ. Fish., 74: 103-109. 26
- EFFORD, I. E., 1976. Distribution of the sand crabs in the genus *Emerita* (Decapoda, Hippidae). 27 Crustaceana, 30: 169-183.
- FAULKES, Z., 2017. The phenology of sand crabs, Lepidopa benedicti (Decapoda: Albuneidae). 28 Journ. Coast. Res., 33: 1095-1101. 29
- FAULKES, Z. & D. H. PAUL, 1997. Digging in sand crabs (Decapoda, Anomura, Hippoidea): interleg 30 coordination. Journ. Exp. Biol., 200: 793-805.
  - FELDER, D. L., F. ÁLVAREZ, J. W. GOY & R. LEMAITRE, 2009. Decapoda (Crustacea) of the Gulf of Mexico, with comments on the Amphionidacea. In: D. L. FELDER & D. K. CAMP (eds.), Gulf of Mexico — its origins, waters, and biota. I. Biodiversity: 1019-1104. (Texas A&M University Press, College Station, TX).
  - GARCÍA-MONTES, J. F., A. GRACIA & L. A. SOTO, 1987. Morphometry, relative growth and fecundity of the Gulf crab, Callinectes similis Williams, 1966 (Decapoda: Portunidae). Ciencias Marinas, **13**: 137-161.
- GBIF, 2018. Global Biodiversity Information Facility (GBIF) home page. Available from: 37 https://www.gbif.org (accessed in March 2018). 38
- HARVEY, A., C. B. BOYKO, P. McLaughlin & J. W. Martin, 2014. Anomura. In: J. W. Martin, J. OLESEN & J. T. HØEG (eds.), Atlas of crustacean larvae: 283-294. (Johns Hopkins University 39 Press, Baltimore). 40

## LAURA SANVICENTE-AÑORVE ET AL.

- ISRAEL, S., T. S. MURUGAN, V. P. VENUGOPALAN, T. SUBRAMONIAN, N. MUNUSWAMY & G. VAN DER VELDE, 2006. Larval development in the sand crab, *Emerita emeritus* (L., 1767) (Anomura, Hippoidea) reared in the laboratory. Crustaceana, **79**: 441-458.
- JOHNS, W. E., T. N. LEE, R. C. BEARDSLEY, J. CANDELA, R. LIMEBURNER & B. CASTRO, 1998. Annual cycle and variability of the north Brazil current. Journ. Phys. Oceanogr., 28: 103-128.
- KNIGHT, M. D., 1970. The larval development of *Lepidopa myops* Stimpson, (Decapoda, Albuneidae) reared in the laboratory, and the zoeal stages of another species of the genus from California and the Pacific coast of Baja California, Mexico. Crustaceana, **19**: 125-156.
- KURATA, H., 1970. Histories on the life history of decapod Crustacea of Georgia. III. Larvae of decapod crustaceans of Georgia. Final report: 1-274. (University of Georgia Marine Institute, Sapelo Island, Georgia).
- LESTER, S. E., B. I. RUTTENBERG, S. D. GAINES & B. P. KINLAN, 2007. The relationship between dispersal ability and geographic range size. Ecol. Lett., 10: 745-758.
- LUMPKIN, R. & S. L. GARZOLI, 2005. Near-surface circulation in the tropical Atlantic Ocean. Deep-Sea Res., (I) **52**: 495-518.
- MORENO-CASASOLA, P., 2004. Las playas y las dunas del Golfo de México. Una visión de la situación actual. In: M. CASO, I. PISANTY & E. EZCURRA (eds.), Diagnóstico ambiental del Golfo de México: 491-520. (Instituto Nacional de Ecología, Mexico City).
- Mou-Sue, L. L., 1985. Composición y distribución de la fauna de crustáceos decápodos planctónicos en el suroeste del Golfo de México: 1-108. (B.Sc. Thesis, Universidad Nacional Autónoma de México, Mexico City).
- OHLMANN, J. C. & P. P. NIILER, 2005. Circulation over the continental shelf in the northern Gulf of Mexico. Prog. Oceanogr., **64**: 45-81.
- PACHECO-RÍOS, S., 2010. Patrones de distribución de la macroinfauna en cuatro playas arenosas del Estado de Veracruz, México: 1-49. (B.Sc. Thesis, Universidad Nacional Autónoma de México, Mexico City).
- PAUL, D. H., 1981. Homologies between body movements and muscular contractions in the locomotion of two decapods of different families. Journ. Exp. Biol., **94**: 159-168.
- PÉREZ-BRUNIUS, P., P. GARCÍA-CARRILLO, J. DUBRANNA, J. SHEINBAUM & J. CANDELA, 2013. Direct observations of the upper layer circulation in the southern Gulf of Mexico. Deep-Sea Res., (II, Top. Stud. Oceanogr.) **85**: 182-194.
- PUCKETT, B. J. & D. B. EGGLESTON, 2016. Metapopulation dynamics guide marine reserve design: importance of connectivity, demographics and stock enhancement. Ecosphere, 7: e01322. DOI:10.1002/ecs2.1322.
- ROCHA-RAMÍREZ, A., R. CHÁVEZ-LÓPEZ, I. ANTILLÓN-ZARAGOZA & F. A. FUENTES-MENDOZA, 2016. Variación nictemeral de los ensamblajes de macrocrustáceos en una playa arenosa del centro-norte de Veracruz, México. Rev. Mex. Biodivers., 87: 92-100.
- SANVICENTE-AÑORVE, L., J. ZAVALA-HIDALGO, E. ALLENDE-ARANDÍA & M. HERMOSO-SALAZAR, 2014. Connectivity patterns among coral reefs systems in the southern Gulf of Mexico. Mar. Ecol. Prog. Ser., 498: 27-41.
- SANVICENTE-AÑORVE, L., J. ZAVALA-HIDALGO, E. ALLENDE-ARANDÍA & M. HERMOSO-SALAZAR, 2018. Larval dispersal in three coral reef decapod species: influence of larval duration on the metapopulation structure. Plos ONE, 13: e0193457.
- SASTRE, M. P., 1990. Relationships between life history stages and population fluctuations in *Emerita portoricencis*. Bull. Mar. Sci., **47**: 526-535.
- STUCK, K. C. & F. M. TRUESDALE, 1986. Larval and early postlarval development of *Lepidopa* benedicti Schmitt, 1935 (Anomura: Albuneidae) reared in the laboratory. Journ. Crust. Biol., 6: 89-110.
- SUBRAMONIAM, T. & V. GUNAMALAI, 2003. Breeding biology of the intertidal sand crab, *Emerita* (Decapoda: Anomura). Adv. Mar. Biol., **46**: 91-182.

## MIGRATION ROUTES OF HIPPOID LARVAE IN WESTERN ATLANTIC

1 2 3 4 5 6 7 8	<ul> <li>VÁZQUEZ-DE LA CERDA, A. M., R. O. REID, S. F. DIMARCO &amp; A. E. JOCHENS, 2005. Bay of Campeche circulation: an update. In: W. STURGES &amp; A. LUGO-FERNÁNDEZ (eds.), Circulation in the Gulf of Mexico: observations and models. Geophysical Monograph Series, 161: 279-293. (Washington, D.C.).</li> <li>XUE, H., L. INCZE, D. XU, N. WOLFF &amp; N. PETTIGREW, 2008. Connectivity of lobster populations in the coastal Gulf of Maine. Part I: circulation and larval transport potential. Ecol. Modell., 210: 193-211.</li> <li>ZAVALA-HIDALGO, J., S. L. MOREY &amp; J. J. O'BRIEN, 2003. Seasonal circulation on the western shelf of the Gulf of Mexico using a high-resolution numerical model. Journ. Geophys. Res., 108(C12): 3389.</li> </ul>
9	
10	
11	
12	
13	
14	
15 16	
17	
18	
19	
20	
21	
22	
23	
24	
25	
26	
27	
28	
29	
30	
31	
32	
33	
34	
35	
36	
37	
38	

First received 5 December 2018.

Final version accepted 5 January 2019.